or it could result brom noull biling, Padione ..., thumb sucking by children

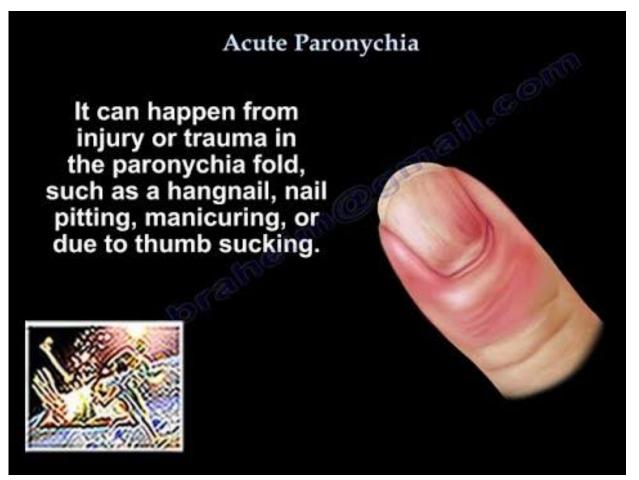
Common hand conditions

zinflommation of the nail fold oround the nail itself

• Paronychia

Refer to the following link:

https://www.health. harvard.edu/a to z/paronychia-a-toz







acute 10/16 omnosson

s delarged rentment

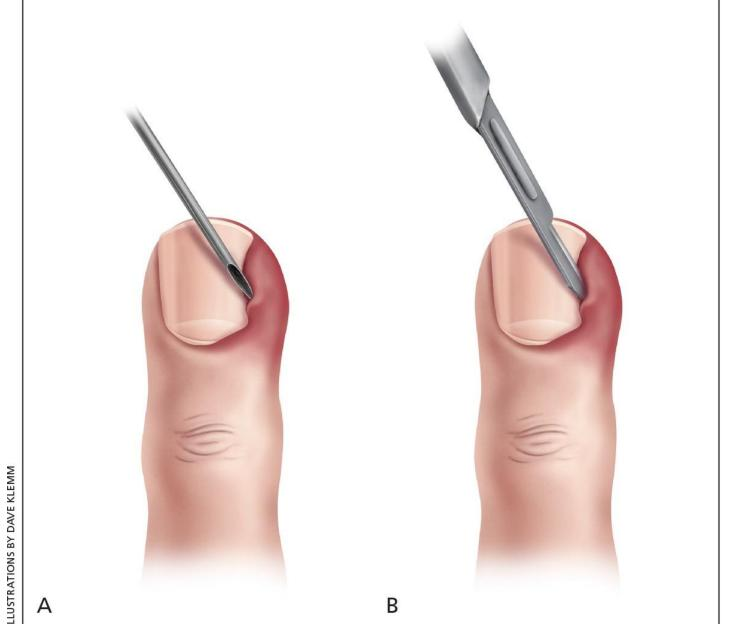
by the samples

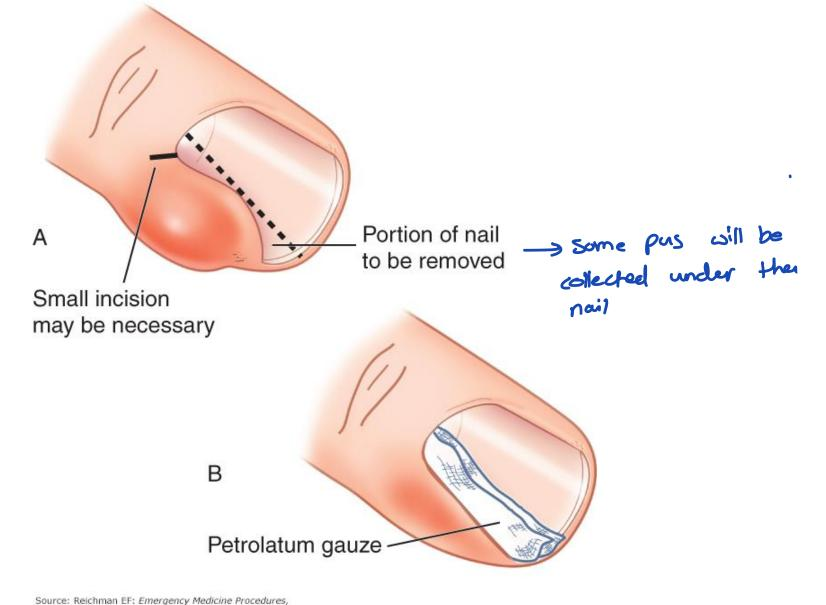
late; pus collection - incision and driverge





aunarda albiums > antifungal (local + systemic)





Common hand conditions

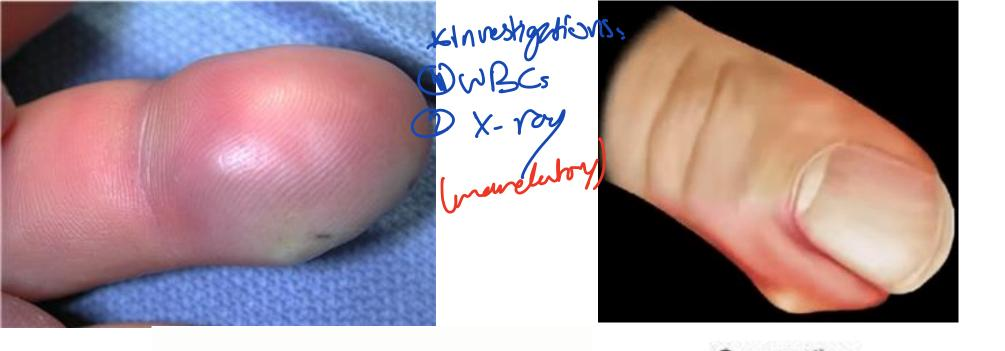
• Felon (Pulp abscess) - considered senere because for intechne.

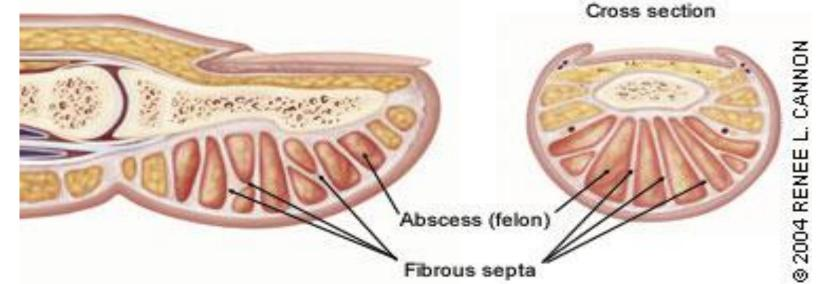
https://www.health.harvard.edu/a to z/felon-a-to-z

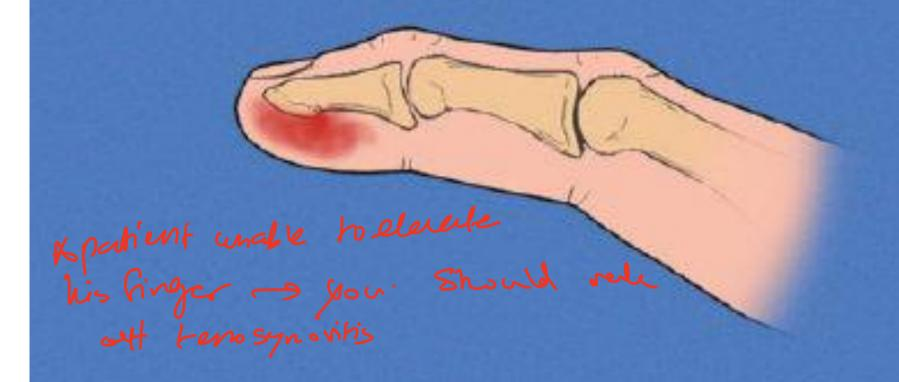
- acute osternylitis

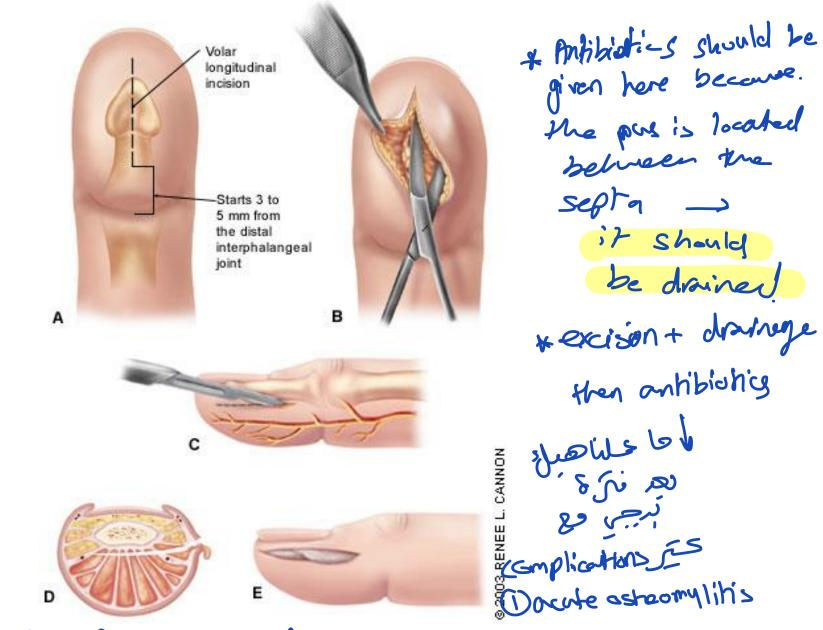
- s xin necrosis

- flexor tenosynovitis









Osephic arthritis for DIP (3) necessor of skin

Common hand conditions

Subungual hematoma
 Please refer to the following link:

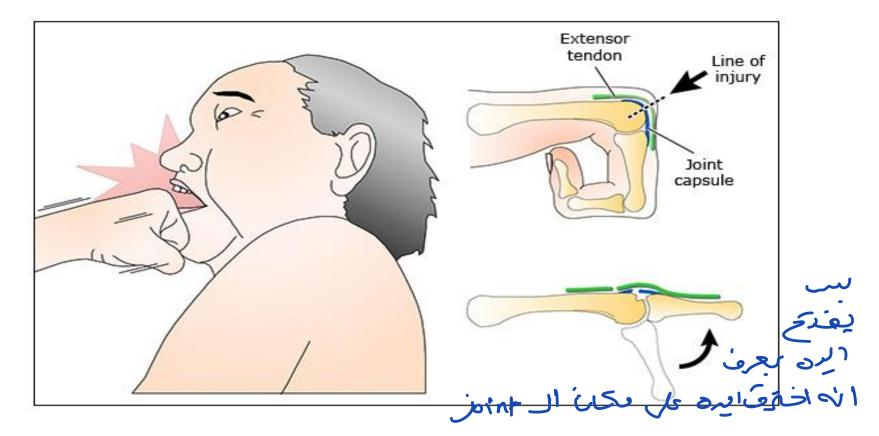
https://www.emedicineh ealth.com/subungual hematoma bleeding u nder nail/article em.h tm#subungual hemato ma facts



* Differnitution between Serb ungnort melanores and handwares! noil " rei المحارة بينكولا بنظی ال احصاط معراه عرب خنى مخنى عيد الانظم. i suburing 120 absorble if left unsutured not adultailing preament just will know into a scer tissue to relief me tone of the differentials, - Subungual melanoma puin

Common hand conditions

Human fight bite (fist injury)







Please refer to the following link:

https://epmonthly.com/article/fite-bite/
LenoSynwiss

When atomsphere temp. below

O'c (should be subsens) or Frostbite

The degree

Second degree of frosbite.

Ginges

Toes





nose and cheeks

CON

من من من معلى أو من المجام المباردة وهم الابسية Trench foot Tenp: above 200 (1-10)





Please refer to this link: https://medlineplus.gov/frostbite.html

https://www.healthline.com/health/trench-foot#ga

& Frosbites &

- Predisposing risk factors ____ hundling and cal weather, vind
 Classification imprired sensation, hyperseasthe patients
 Pathopsysiology
- diserse, very young and very old publishes Pathopgysiology

DE Non-blanchable engohera confine to epidermis W dernis and epidemis (5) bone invasion i gangrene)

vascular reflow inflow vasoconstriction crystalization of AMBIENT TEMP expellular TO -2°C ice crystals mbacellular microcirculatory vasodilatation intracellular swelling interstitial HO BATH TEMP. H20 1/1 edema Constitution capillary permeability *ځوب*ان † RBC, WBC & platelet aggregation keratinocyte O₂ reperfusion free radical REWARMING generation COMPLETE blister superoxide formation dismutase - crystalization & prostaglandin & thromboxane POST-REWARMING generation PGF20 TXA, -> more injury

release of free ra - Formation of blisters ∴ Catment
★ Re-warming
★ Analgesia
Massaging X
Analgesia
★ T.T > only if secondary Amputation Adjuvant therapy: alpha - to locker, free radio-1 **❖** Antibiotics X ❖Steroids X Debridement scavengers, thrombolytics Elevation Late sequelae. Topical thromboxane inhib

* Complications of burns calciliation) confidentes society

- ignt contractore (heterotropic calciliation) confidentes in second calciliation in the burn is uncovered for along time with exposed joint

- calciliation in the burn is uncovered for along time with exposed joint

- calciliation in second current in second calciliation (electrical current in second burn

- calciliation and calciliation affected)

- calciliation in the burn is uncovered for along time with exposed joint

- calciliation in second current in second joint

- calciliation in the burn is uncovered for along time with exposed joint

- calciliation in the burn is uncovered for along time with exposed joint

- calciliation in the burn is uncovered for along time with exposed joint

- calciliation in the burn is uncovered for along time with exposed joint

- calciliation in the burn is uncovered for along time with exposed joint

- calciliation in the burn is uncovered for along time with exposed joint

- calciliation in the burn is uncovered for along time with exposed joint

- calciliation in the burn is uncovered for along time with exposed joint

- calciliation in the burn is uncovered for along time with exposed joint

- calciliation in the burn is uncovered for along time with exposed joint

- calciliation in the burn is uncovered in the burn is uncovered for along time with exposed joint

- calciliation in the burn is uncovered in the burn is uncovered joint

- calciliation in the burn is uncovered in the